

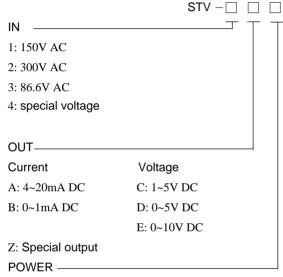
AC VOLTAGE TRANSDUCER

MODEL STV

♦ GENERRAL SPECIFICATIONS

- stand-along,terminal access at the front
- DINrail or surface mounted
- 3 way isolation
- high-denisty mounting, fast response

◆ MODEL



1: 85~264V AC/DC

2: 20~30V DC

3: 40~60V DC

ORDERING INFOMATION

Specify code number and variables.(e.g. STV-1A1) Special output range(For code Z)

◆ INPUT

AC voltage	Burden
150V	
300V	0.3VA
86.6V	

♦ OUTPUT

DC Current

Output	Load resistance
4~20mA	0~600 Ω
0~1mA	0~10k Ω

DC Voltage

Output	Load resistance
1~5V	
0~5V	>1k
0~10V	

◆ PERFORMANCE

Accuracy : $\pm~0.2\%$

Response time: 0.5second(0-90%)

Ripple: 1% p-p max

Insulation resistance >50M Ohms with 500V DC

Input to output to power to ground

Dielectic strength: 2000V AC @1 minute

Input to output to power to ground

Surge protection

Max surge voltage (Input to output to power)

 $\leq \pm 6 \text{kv} (1.2/50 \ \mu \ \text{s})$

Discharge current capacity : 2000A (\pm 8/20 μ s)

CONSTRUCTION

Standard: JIS C1111

Construction: terminal access at the front

Screw terminal M4

Measuring Method: True RMS sensing

ST series

◆ INPUT

Overload capacity: 1.2 times of rating current continous
40 times for 1 second, 20 times 4 second, 10 times 16
second

Voltage overload capacity: 2 times of rating voltage 10 s

◆ INSTALLATION

Auxiliary power supply: 85~264V AC/DC

20~30V/40~60V DC

2VA

Operating temperature : -10~+55°C

Operating humidity: 30~85%RH(no-condensing)

Impact test according to JISC0911

vertical between each side 490m/s2 3 times each direction 18 times total

Shock test according to JISC0911

vertical between each side 16.7Hz 4mm for 1 hour ,total 3 hour

Weight: 200g

Mouting: surface or DIN rail

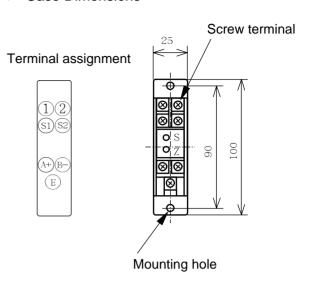
Dimensions : W25 \times H72 \times D128mm

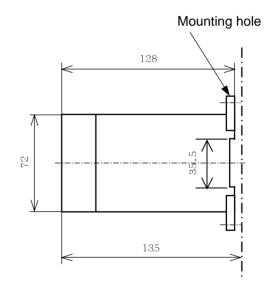
Zero/Span adjustment

zero / span adjustment screw at the front panel

Zero adjustment : \pm 5% Span adjustment : \pm 5%

◆ Case Dimensions





◆ Connection Diagram

